

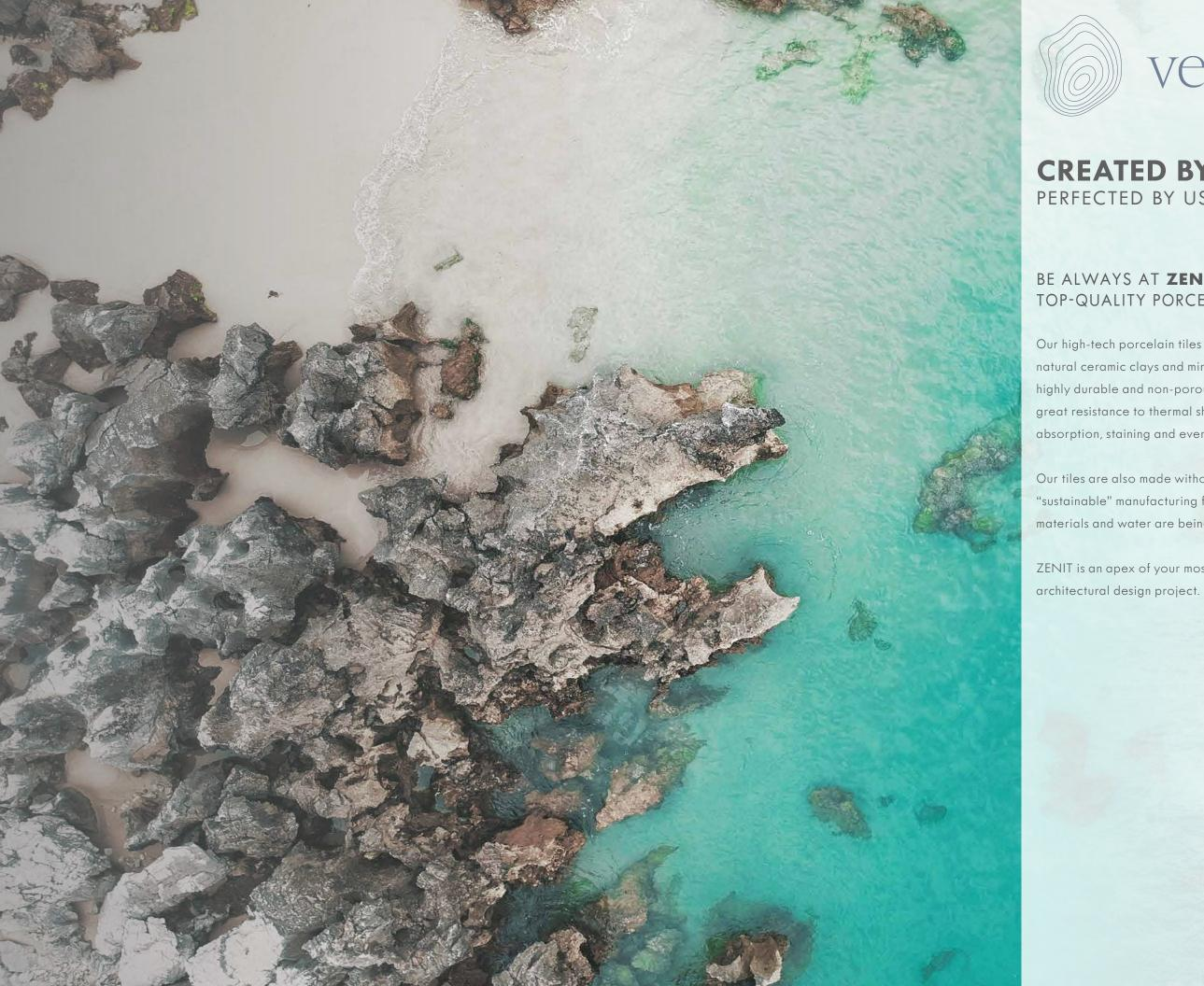
# venture

TRAVERTINE PORCELAIN TILE



# Created by Nature PERFECTED BY US





# venture

### **CREATED BY NATURE** PERFECTED BY US

#### BE ALWAYS AT ZENIT WITH OUR TOP-QUALITY PORCELAIN SURFACES

Our high-tech porcelain tiles are produced from natural ceramic clays and minerals, that make it a highly durable and non-porous surface that shows great resistance to thermal shock, UV light, water absorption, staining and even scratching.

Our tiles are also made without resin in "sustainable" manufacturing facilities where materials and water are being recycled.

ZENIT is an apex of your most ambitious



# $\mathbb{Z}$ ENIT COLLECTION

Innovative US-made porcelain tile that was inspired by the beauty, strength and textures of the natural travertine stone.

This durable surface comes in four natural colors and a variety of sizes, in matte and polished finishes. Two types of mosaics and trim pieces are also offered to accommodate any architectural design concept.

Zenit White
Zenit Beige
Zenit Light Taupe
Zenit Grey

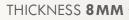


2

Zenit White is a true balance of all colors that brings simplicity and pure perfection into any architectural design. Delicate patterns and elegant appearance of the light textures radiate beauty and grace.

With its uplifting spirit and encouraging essence, White would create an airy and fresh feeling for any living or commercial space.<sup>1</sup>






10



ALSO AVAILABLE IN LARGE FORMAT / **120'' X 60''** / **30'' X 60''** 



Covebase Trim **Bullnose Trim** 



# ZENIT WHITE MATTE & POLISHED


















FLOOR | ZENIT WHITE | 24"X48" MATTE





Floor | Zenit Beige | 24"x48" Polished || Wall | Zenit White 12"X24" Matte | 2"x6" Mosaic Matte





Floor | Zenit White | 24"x48" Polished

Zenit Beige is the color of simplicity, tranquility and comfort. Its inviting and soothing abilities would make any interior and exterior space look and feel modern and safe.

A unique combination of yellow, brown and gray textures brings the warm and calm vibes from Nature. There is no denying that Zenit Beige is simply sweet and welcoming color.<sup>2</sup>







6" X 12"

Covebase Trim



**4" X 24"** Bullnose Trim

THICKNESS **8MM** 





FLOOR | ZENIT BEIGE | 24"X48" MATTE







#### FLOOR & FIREPLACE ZENIT BEIGE | 24"X48" POLISHED









Zenit Light Taupe is a color of stability and reliability; it is dependable and comforting. The warm and deep shades of light brown, grey and beige help to stay grounded and appreciate the simple things in life.

Zenit Light Taupe can bring coziness and sense of security to any living space, and also can make a respectful and more mindful impact on any commercial area.

Its humble beauty stabilizes and comforts us by making an unforced but powerful statement.<sup>3</sup>



### ZENIT LIGHT TAUPE MATTE & POLISHED



6" X 12"

Covebase Trim



**4" X 24"** Bullnose Trim

THICKNESS 8MM ·······




















Floor | Zenit Light Taupe | 24"x48" Polished || Wall | Zenit White | 24"x48" Matte










Zenit Grey color reveals beautiful shades of light grey that can be also found in natural pearls and stone textures.

Zenit Grey texture is full of grace and elegance that does not compromise its stability and peaceful presence. It offers an unmatched level of serenity and can turn chaotic energy into relaxing stillness.

An intelligent beauty and great practicality makes Zenit Grey suitable for absolutely any space and would fit in any architectural design concept.







FLOOR | ZENIT GREY | 24"X48" POLISHED

64








Floor | Zenit Grey | 24"x48" Polished || Fireplace | Zenit Grey 12"X24" Polished













# 

48''X24''

IRG2448194

IRP2448194

12"X24"

IRG1224194

IRP1224194

2"X2" Mosaics

on 12"x12" mesh sheet

IRG12MO194

—

SIZES

MATTE

POLISHED

FINISHES

Rectified

8 mm

6"X12"


Covebase Trim

IRG612C194

\_


# ZENIT BEIGE

SIZES FINISHES	48''X24''	12"X24"	<b>2''X2</b> on 12">
MATTE	IRG2448191	IRG1224191	IRG
POLISHED	IRP2448191	IRP1224191	



#### LARGE FORMAT SLABS

V2



**4''X24''** Bullnose Trim

IRG424BT194

IRP424BT194

2"X6" Mosaics

on 12"x12" mesh sheet

IRG12MB3194

\_

SIZES

MATTE



		-		- 25	1	-
	10		2			
		-			-	
		-				
ú						







## $\mathbb{Z}$ ENIT LIGHT TAUPE

Rectified

# $\mathbb{Z}$ ENIT GREY

V2
----

FINISHES			2"X2" Mosaics on 12"x12" mesh sheet	2"X6" Mosaics on 12"x12" mesh sheet	4"X24" Bullnose Trim	6"X12" Covebase Trim
	IRG2448193 IRP2448193	IRG1224193 IRP1224193	IRG12MO193	IRG12MB3193	IRG424BT193 IRP424BT193	IRG612C193

SIZES FINISHES	48''X24''	12"X24"	<b>2''X2'</b> on 12"x1
MATTE	IRG2448192	IRG1224192	IRG1:
POLISHED	IRP2448192	IRP1224192	





Rectified





## **I TECHNICAL INFORMATION**

PHYSICAL PROPERTIES	ASTM TEST	INDUSTRY STANDARDS	IRIS US RESULTS
Water Absorption	C373	Impervious < 0.5%	≤ 0.1%
Thickness Dimension	C499	Range $\pm$ 0.04 Inc. Max.	≤ ± 0.04 Inc.
Facial Dimension	C499	± 0.25 %	≤ ± 0.25%
Warpage Average Diagonal	C485	± 0.40 %	≤ ± 0.40%
Warpage Average Edge	C485	± 0.40 %	≤ ± 0.40%
Wedging	C502	± 0.25 %	≤ ± 0.25%
Bond Strength	C482	≥ 50 psi	≥ 200 psi
Breaking Strength	C648	≥ 250 lbf	≥ 400 lbf
Hardness (MOHS)	Scratch Test (No regulated)	Range 0 — 10	≥ 7
Visible Abrasion Resistance for Glaze Tiles	C1027	No Requirement, Range 0 – 5	Class 4
Frost Resistance	C1026	No sample must show alterations to surface	No evidence of Damage
Chemical Resistance	C650	No Requirement, Range E – A	Class A
Stain Resistance	C1378	No Requirement, Range E – A	Class A*
DCOF – Matte	BOT 3000	≥ 0.42*	≥ 0.42*
Aesthetic Classification	Visual Evaluation Shade & Textures	No Requirement, Range V0 – V4	V2

\* DCOF (Coefficient of Friction): all values are given for Matte or Honed material. No values are given for Polished material. The above information is a subject to change. Individual product testing can be conducted by request.

PACKAGING	120" x 60"	30" x 60"	24" x 48"	12" x 24"	MOSAICS 2"x2"	MOSAICS 2"×6"	BULLNOSE 4"×24"	COVEBASE 6"×12"
Box/Pieces		3			5	5	16	
Box/Sq. Ft.	48.438	36.329	31.00	15.50	4.844	4.844	10.33	3.875
Pallet/Box	50	22	20	32				
Pallet/Sq. Ft.	2421.90	799.238	620.00	496.00				
Thickness (mm)	6	6						7.5
Weight Lb/Sq.Ft.	139.5	104.63	3.83	3.55	3.55	3.55	2.00	1.70

When preparing the order, the surfaces are selected randomly; therefore, the continuity of patterns and veining is not guaranteed.













References:

<sup>1</sup> https://www.color-meanings.com/white-color-meaning-the-color-white/ <sup>2</sup> https://www.color-meanings.com/beige-color-meaning-the-color-beige/ <sup>3</sup> <u>https://www.color-meanings.com/brown-color-meaning-the-color-brown/</u> <sup>4</sup> <u>https://www.color-meanings.com/gray-color-meaning-the-color-gray/</u>